AMC-ADA4945-1EBZ Evaluation Board User Guide UG-1514

One Technology Way • P.O. Box 9106 • Norwood, MA 02062-9106, U.S.A. • Tel: 781.329.4700 • Fax: 781.461.3113 • www.analog.com

AMC-ADA4945-1EBZ Amplifier Mezzanine Card

FEATURES


Amplifier mezzanine card for ADC evaluation boards Compatible with 10-lead, PulSAR® evaluation boards and select Σ-Δ ADCs Enables change of ADC driver circuits User defined circuit configuration

GENERAL DESCRIPTION

The Analog Devices, Inc., AMC-ADA4945-1EBZ evaluation board allows the user to evaluate the ADA4945-1 fully differential amplifier as an analog-to-digital converter (ADC) driver for specified ADCs. The AMC-ADA4945-1EBZ evaluation board mounts onto compatible ADC evaluation boards via the 7-pin J1 and J2 headers, enables quick evaluation of multiple amplifier and ADC combinations, and can be configured to accept either a single-ended or differential input signal. The evaluation board uses several 2-pin and 3-pin headers to control various features of the ADA4945-1. Apply the proper jumpers to set the ADA4945-1 high and low output clamp levels, set the ADA4945-1 output common-mode voltage, choose the high or low power mode for the ADA4945-1, and set the ADA4945-1 digital ground level.

Optimized power and ground planes ensure low noise and high speed operation. Component placement and power supply bypassing provide maximum circuit flexibility and performance. The AMC-ADA4945-1EBZ evaluation board accepts 0402 surface mount technology (SMT) components, 0805 bypass capacitors, and 2.54 mm headers.

Full specifications on the ADA4945-1 are available in the ADA4945-1 data sheet. Consult the data sheet in conjunction with this user guide when working with the AMC-ADA4945-1EBZ evaluation board.



EVALUATION BOARD PHOTOGRAPH

Figure 1.

TABLE OF CONTENTS

Features	. 1
General Description	. 1
Evaluation Board Photograph	. 1
Revision History	. 2
Functionality and Control	. 3
Output Clamps	. 3
Setting the Digital Ground (DGND) Level	. 3

REVISION HISTORY

8/2020—Rev. 0 to Rev. A
Changes to Figure 2

3/2019—Revision 0: Initial Version

Supplies, Power Modes, and Disable	3
Output Common-Mode Voltage	3
Evaluation Board Schematic and Artwork	4
Ordering Information	5
Bill of Materials	5

FUNCTIONALITY AND CONTROL output clamps

Use the 3-pin P3 and P4 headers to set the ADA4945-1 output clamp voltage levels at the +V_{CLAMP} pin and the $-V_{CLAMP}$ pin (see Figure 2 and Figure 3). To set the +V_{CLAMP} voltage level to the positive supply (VCC), place a jumper across Pin 1 and Pin 2 of the P4 header. To set the +V_{CLAMP} voltage level to any user defined level, apply an external voltage at Pin 2 of the P4 header. Pin 3 is connected to analog ground (AGND). Use the P3 header to set the $-V_{CLAMP}$ voltage level to the negative supply (VEE) or a user defined level.

SETTING THE DIGITAL GROUND (DGND) LEVEL

Use the 3-pin P2 header to set the logic reference level (DGND) to VEE, AGND, or a user defined level (see Figure 2 and Figure 3). To set the DGND level to VEE, place a jumper across Pin 1 and Pin 2 of the P2 header. To set the DGND level to AGND, place a jumper across Pin 2 and Pin 3 of the P2 header. If a different logic reference level is required, apply the desired voltage directly to Pin 2.

SUPPLIES, POWER MODES, AND DISABLE

The VCC and VEE power supplies are connected at the 3-pin P1 header.

Use the 3-pin P5 header to select full power operating mode or low power operating mode (see Figure 2 and Figure 3). Short Pin 1 and Pin 2 to place the ADA4945-1 in full power operating mode. Short Pin 2 and Pin 3 to place the ADA4945-1 in low power operation mode.

Short across the 2-pin PD header to place the ADA4945-1 in disable mode.

OUTPUT COMMON-MODE VOLTAGE

The AMC-ADA4945-1EBZ evaluation board receives a reference voltage from the ADC evaluation board through Pin 4 of the J1 connector (see Figure 2 and Figure 3). This reference voltage is divided in half via the R23 and R24 resistor divider, and applied to the V_{OCM} pin of the ADA4945-1. Certain ADC evaluation boards provide a reference voltage that is already divided down. If the common-mode voltage is already divided down, change R23 to 0 Ω and remove R24. When R23 and R24 are removed, V_{OCM} defaults to an internally generated level midway between +V_{CLAMP} and –V_{CLAMP}.

EVALUATION BOARD SCHEMATIC AND ARTWORK

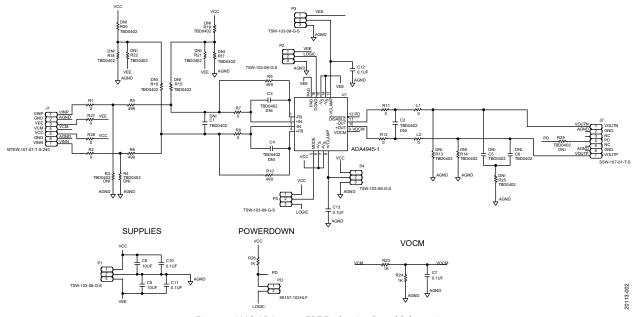


Figure 2. AMC-ADA4945-1EBZ Evaluation Board Schematic

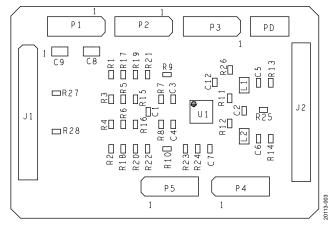


Figure 3. AMC-ADA4945-1EBZ Evaluation Board Assembly Drawing, Primary Side

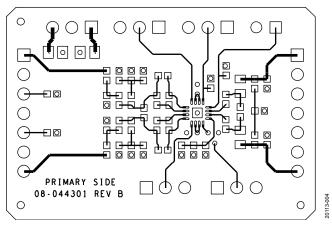


Figure 4. AMC-ADA4945-1EBZ Evaluation Board Layout Pattern, Primary Side

ORDERING INFORMATION

BILL OF MATERIALS

Table 1. AMC-ADA4945-1EBZ Bill of Materials

Quantity	Description	Reference Designation	Manufacturer	Part Number
1	High speed, ±0.1 μV/°C offset drift, fully differential ADC driver	U1	Analog Devices	ADA4945-1
5	0.1 μF ceramic capacitors, 0402	C7, C10 to C13	TDK	CGA2B1X7R1C104K050BC
2	10 μF tantalum capacitors, 0805	C8, C9	Taiyo Yuden	JMK212BJ106MG-T
8	0Ω chip resistors, 0402	R1, R2, R7, R8, R11, R12, R27, R28	Panasonic	ERJ-2GE0R00X
4	499 Ω chip resistors, 0402	R5, R6, R9, R10	Panasonic	ERJ-2RKF4990X
3	1 kΩ chip resistors, 0402	R23, R24, R26	Panasonic	ERJ-2RKF1001X
2	0Ω chip resistors, 0805	L1, L2	Panasonic	ERJ-6GEY0R00V
1	Berg 2-pin header	PD	Amphenol	69157-102HLF
5	Berg 3-pin headers	P1 to P5	Samtec	TSW-103-08-G-S
1	7-pin connector, male	J1	Samtec	MTSW-107-07-T-S-240
1	7-pin connector, female	J2	Samtec	SSW-107-01-T-S
16	Chip resistors, 0402, do not install (DNI)	R3, R4, R13 to R25, R29	Not applicable	Not applicable
6	Ceramic capacitors, 0402, DNI	C1 to C6	Not applicable	Not applicable



ESD Caution ESD (electrostatic discharge) sensitive device. Charged devices and circuit boards can discharge without detection. Although this product features patented or proprietary protection circuitry, damage may occur on devices subjected to high energy ESD. Therefore, proper ESD precautions should be taken to avoid performance degradation or loss of functionality.

Legal Terms and Conditions

By using the evaluation board discussed herein (together with any tools, components documentation or support materials, the "Evaluation Board"), you are agreeing to be bound by the terms and conditions set forth below ("Agreement") unless you have purchased the Evaluation Board, in which case the Analog Devices Standard Terms and Conditions of Sale shall govern. Do not use the Evaluation Board until you have read and agreed to the Agreement. Your use of the Evaluation Board shall signify your acceptance of the Agreement. This Agreement is made by and between you ("Customer") and Analog Devices, Inc. ("ADI"), with its principal place of business at One Technology Way, Norwood, MA 02062, USA. Subject to the terms and conditions of the Agreement, ADI hereby grants to Customer a free, limited, personal, temporary, non-exclusive, non-sublicensable, non-transferable license to use the Evaluation Board FOR EVALUATION PURPOSES ONLY. Customer understands and agrees that the Evaluation Board is provided for the sole and exclusive purpose referenced above, and agrees not to use the Evaluation Board for any other purpose. Furthermore, the license granted is expressly made subject to the following additional limitations: Customer shall not (i) rent, lease, display, sell, transfer, assign, sublicense, or distribute the Evaluation Board; and (ii) permit any Third Party to access the Evaluation Board. As used herein, the term "Third Party" includes any entity other than ADI, Customer, their employees, affiliates and in-house consultants. The Evaluation Board is NOT sold to Customer; all rights not expressly granted herein, including ownership of the Evaluation Board, are reserved by ADI. CONFIDENTIALITY. This Agreement and the Evaluation Board shall all be considered the confidential and proprietary information of ADI. Customer may not disclose or transfer any portion of the Evaluation Board to any other party for any reason. Upon discontinuation of use of the Evaluation Board or termination of this Agreement, Customer agrees to promptly return the Evaluation Board to ADI. ADDITIONAL RESTRICTIONS. Customer may not disassemble, decompile or reverse engineer chips on the Evaluation Board. Customer shall inform ADI of any occurred damages or any modifications or alterations it makes to the Evaluation Board, including but not limited to soldering or any other activity that affects the material content of the Evaluation Board. Modifications to the Evaluation Board must comply with applicable law, including but not limited to the RoHS Directive. TERMINATION. ADI may terminate this Agreement at any time upon giving written notice to Customer. Customer agrees to return to ADI the Evaluation Board at that time. LIMITATION OF LIABILITY. THE EVALUATION BOARD PROVIDED HEREUNDER IS PROVIDED "AS IS" AND ADI MAKES NO WARRANTIES OR REPRESENTATIONS OF ANY KIND WITH RESPECT TO IT. ADI SPECIFICALLY DISCLAIMS ANY REPRESENTATIONS, ENDORSEMENTS, GUARANTEES, OR WARRANTIES, EXPRESS OR IMPLIED, RELATED TO THE EVALUATION BOARD INCLUDING, BUT NOT LIMITED TO, THE IMPLIED WARRANTY OF MERCHANTABILITY, TITLE, FITNESS FOR A PARTICULAR PURPOSE OR NONINFRINGEMENT OF INTELLECTUAL PROPERTY RIGHTS. IN NO EVENT WILL ADI AND ITS LICENSORS BE LIABLE FOR ANY INCIDENTAL, SPECIAL, INDIRECT, OR CONSEQUENTIAL DAMAGES RESULTING FROM CUSTOMER'S POSSESSION OR USE OF THE EVALUATION BOARD, INCLUDING BUT NOT LIMITED TO LOST PROFITS, DELAY COSTS, LABOR COSTS OR LOSS OF GOODWILL. ADI'S TOTAL LIABILITY FROM ANY AND ALL CAUSES SHALL BE LIMITED TO THE AMOUNT OF ONE HUNDRED US DOLLARS (\$100.00). EXPORT. Customer agrees that it will not directly or indirectly export the Evaluation Board to another country, and that it will comply with all applicable United States federal laws and regulations relating to exports. GOVERNING LAW. This Agreement shall be governed by and construed in accordance with the substantive laws of the Commonwealth of Massachusetts (excluding conflict of law rules). Any legal action regarding this Agreement will be heard in the state or federal courts having jurisdiction in Suffolk County, Massachusetts, and Customer hereby submits to the personal jurisdiction and venue of such courts. The United Nations Convention on Contracts for the International Sale of Goods shall not apply to this Agreement and is expressly disclaimed.

©2019-2020 Analog Devices, Inc. All rights reserved. Trademarks and registered trademarks are the property of their respective owners. UG20113-8/20(A)



www.analog.com