## Signal Chain Power LT1964 Negative Linear Regulator

### DESCRIPTION

Demonstration circuit SCP-LT1964-EVALZ is a -20V, 200mA Low Dropout (LDO) regulator designed to allow low noise operation in noise sensitive circuits. It is easily configured for a wide output range and can provide extremely quiet operation with its high PSRR.

Like all boards in the Signal Chain Power series, this board is designed to be easily plugged into other SCP boards to form a complete signal chain power system, enabling fast evaluation of low power signal chains. To evaluate this board, some universal SCP hardware is required, namely:

SCP-FILTER-EVALZ SCP-1X2BKOUT-EVALZ

SCP-5X1-EVALZ

SCP-INPUT-EVALZ SCP-OUTPUT-EVALZ SCP-1X5BKOUT-EVALZ

SCP-THRUBRD-EVALZ

need the SCP Configurator companion software. SCP Configurator can help you choose the right board and topology for your design.

To properly evaluate SCP series demo boards, you will

Note that this Demo Manual does not cover details important to the operation and configuration regarding the LT1964. Please refer to the LT1964 datasheet for a complete description of the part.

#### Design files for this circuit board are available.

All registered trademarks and trademarks are property of their respective owners.

Table 1. Periormance Summar	rformance Summary
-----------------------------	-------------------

SYMBOL	PARAMETER	NOTES	MIN	TYP	MAX	UNITS
$V_{IN(MAX)}$	Max Input Voltage				-20	V
V <sub>OUT(MAX)</sub>	Max Output Voltage				-19.57	V
I <sub>OUT(MAX)</sub>	Max Output Current				200	mA

## **BOARD IMAGE**

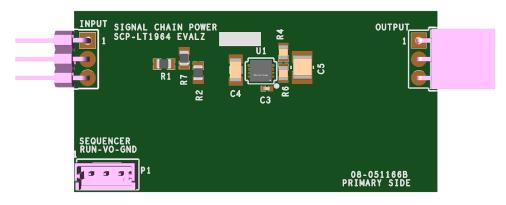


Figure 1. SCP-LT1964-EVALZ Board

## **QUICK START PROCEDURE**

Demonstration circuit SCP-LT1964-EVALZ is easy to set up to evaluate the performance of any SCP hardware configuration.

- The SCP-LT1964-EVALZ ships with a default output voltage of -5V. To change the output voltage, see "Configuration Settings" section, and modify the board accordingly. Be sure to check for open connections or solder shorts after making any modifications.
- 2. Connect the SCP-INPUT-EVALZ and SCP-OUTPUT-EVALZ boards to the SCP-LT1964-EVALZ (refer to Figure 2) and connect the input board to a voltage source, V<sub>SOURCE</sub>. Connect the output board to a voltmeter or dynamic load. Slowly raise the input voltage until the SCP-LT1964-EVALZ powers up into regulation and sweep V<sub>SOURCE</sub> through the desired range of operation.

- NOTE: Make sure that the input voltage is always within spec. If using a dynamic load to measure output voltage, make sure the load is initially set to zero.
- 3. Check for proper output voltage. The output should be regulated at the programmed value (±5%).
- 4. Once the proper output voltage is established, power off V<sub>SOURCE</sub> and similarly test other boards in the SCP system until all elements have been individually verified prior to assembling into the final circuit configuration.

NOTE: When measuring the input or output voltage ripple, use the optional SMA connector locations available on the input, output,  $1 \times 5$ ,  $1 \times 2$ , and  $5 \times 1$  breakout boards. Avoid using the test point connections with long scope leads.




Figure 2. Proper Measurement Equipment Setup (Use SMA connectors for Measuring Input or Output Ripple)

## DEMO MANUAL LT1964 LOW NOISE, NEGATIVE MICROPOWER LDO REGULATOR

### **CONFIGURATION SETTINGS**

Demonstration circuit SCP-LT1964-EVALZ is a -20V, 200mA Low Dropout (LDO) regulator designed to allow low noise operation in noise sensitive circuits. It is easily configured for a wide output range and can provide extremely quiet operation with its high PSRR.

The output of the SCP-LT1964-EVALZ is resistor-programmable from -1.22V to -19.5V.

#### **OUTPUT VOLTAGE PROGRAMMING**

$$-V_{OUT} = 1.22V \left(1 + \frac{R6}{R4}\right)$$

**Table 2. Resistor Selection Guide for Common Output Voltages** 

V <sub>OUT</sub>   (V)	R6 (Ω)	R4 (Ω)
1.22	0	Open
1.25	1.02k	41.2k
1.5	11.5k	49.9k
1.8	26.1k	54.9k
2.0	13.7k	21.5k
2.5	57.6k	54.9k
3.0	20.0k	13.7k
3.5	49.9k	26.7k
4.0	23.2k	10.2k
4.5	30.9k	11.5k
5.0	31.6k	10.2k
5.5	25.7k	10.2k
6.0	90.9k	23.2k
6.5	174k	40.2k
7.0	64.9k	13.7k
7.5	137k	26.7k
8.0	59.0k	10.7k
8.5	63.4k	10.7k
9.0	137k	21.5k
9.5	169k	24.9k
10	76.8k	10.7k
11	150k	18.7k
12	205k	23.2k
13	133k	13.7k
14	110k	10.5k
15	340k	30.1k
16	464k	38.3k
17	102k	7.87k
18	158k	11.5k
19	200k	13.7k
19.5	102k	6.81k

#### SHDN PIN CONFIGURATION

The SHDN pin is tied to the optional SCP Run/Sequence header P1. To create a harness for this function, use Molex part 0510650300 with crimp pin 50212-8000.

To use an active run signal, use a 100k resistor for either pull-up or pull-down resistors R2 and R7, short R1 with  $0\Omega$ , and use the drive signal from connector P1.

The  $\overline{SHDN}$  pin has fixed 1.6V and -1.9V guaranteed threshold levels with built-in hysteresis to prevent oscillations. Holding the said pin to within ±0.8V of ground disables operation. Choose resistors that can source or sink at least -3µA or 6µA when active.

#### BYPASS PIN CONFIGURATION

The addition of a bypass capacitor lowers output noise considerably, while also increasing startup time. It also allows a lower capacitance to stabilize the loop response for a given output capacitor ESR. The default  $0.01\mu F$  capacitor is recommended for most applications.

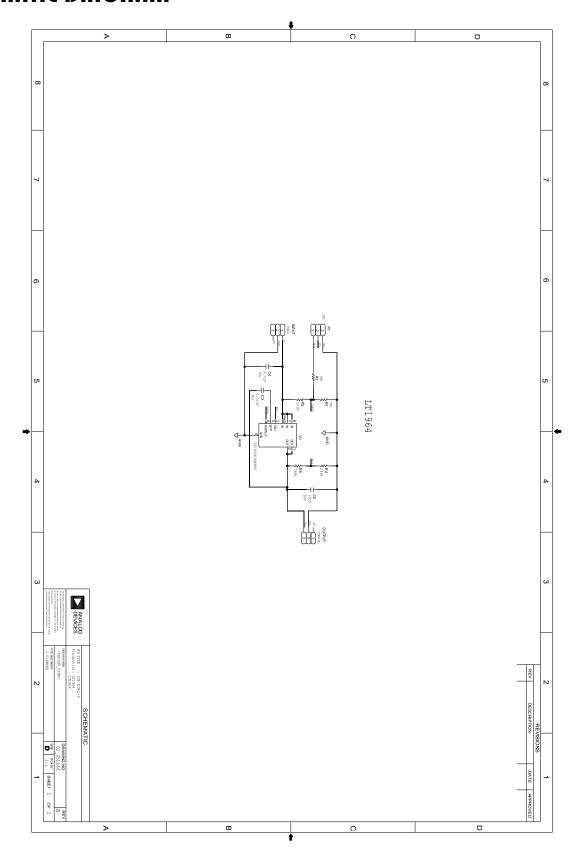
# DEMO MANUAL LT1964 LOW NOISE, NEGATIVE MICROPOWER LDO REGULATOR

## **PARTS LIST**

ITEM	QTY	REFERENCE	PART DESCRIPTION	MANUFACTURER/PART NUMBER
1	1	PCB	PCB	ANALOG DEVICES 08_051166b
2	1	C3	CAP 10nF 50V CER X7R 0402	MURATA GCM155R71H103KA55D
3	1	C4	CAP 4.7UF 50V CER X7R 1206	SAMSUNG CL31B475KBHNNNE
4	1	C5	CAP 10UF 50V CER X5R 1206	SAMSUNG CL31A106MBHNNNE
5	1	INPUT	CONN MALE 3POS 2.54MM PITCH R/A	SULLINS PBC03SBAN
6	1	OUTPUT	CONN FEMALE 3POS 2.54MM PITCH R/A	SULLINS PPPC031LGBN-RC
7	1	P1	CONN-PCB 3POS HEADER WIRE TO BRD WAFER ASSY STRAIGHT 2MM PITCH (Note 1)	MOLEX 53253-0370
8	2	R1, R7	RES THICK FILM 0805 (Note 1)	N/A
9	1	R2	RES 100k 1% THICK FILM 0805	PANASONIC ERJ-6ENF1003V
10	1	R4	RES 249k 1% THICK FILM 0805	VISHAY CRCW0805249KFKECC
11	1	R6	RES 768k 1% THICK FILM 0805	PANASONIC ERJ-6ENF7683V
12	1	U1	IC LOW NOISE LDO NEGATIVE MICPROWER REGULATOR	ANALOG DEVICES LT1964EDD#PBF

Note 1. These items are not stuffed (DNI).

## **SCHEMATIC DIAGRAM**



## DEMO MANUAL SCP-LT1964-EVALZ



#### SD Caution

ESD (electrostatic discharge) sensitive device. Charged devices and circuit boards can discharge without detection. Although this product features patented or proprietary protection circuitry, damage may occur on devices subjected to high energy ESD. Therefore, proper ESD precautions should be taken to avoid performance degradation or loss of functionality.

#### **Legal Terms and Conditions**

By using the evaluation board discussed herein (together with any tools, components documentation or support materials, the "Evaluation Board"), you are agreeing to be bound by the terms and conditions set forth below ("Agreement") unless you have purchased the Evaluation Board, in which case the Analog Devices Standard Terms and Conditions of Sale shall govern. Do not use the Evaluation Board until you have read and agreed to the Agreement. Your use of the Evaluation Board shall signify your acceptance of the Agreement. This Agreement is made by and between you ("Customer") and Analog Devices, Inc. ("ADI"), with its principal place of business at One Technology Way, Norwood, MA 02062, USA. Subject to the terms and conditions of the Agreement, ADI hereby grants to Customer a free, limited, personal, temporary, non-exclusive, non-sublicensable, non-transferable license to use the Evaluation Board FOR EVALUATION PURPOSES ONLY. Customer understands and agrees that the Evaluation Board is provided for the sole and exclusive purpose referenced above, and agrees not to use the Evaluation Board for any other purpose. Furthermore, the license granted is expressly made subject to the following additional limitations: Customer shall not (i) rent, lease, display, sell, transfer, assign, sublicense, or distribute the Evaluation Board; and (ii) permit any Third Party to access the Evaluation Board. As used herein, the term "Third Party" includes any entity other than ADI, Customer, their employees, affiliates and in-house consultants. The Evaluation Board is NOT sold to Customer; all rights not expressly granted herein, including ownership of the Evaluation Board, are reserved by ADI. CONFIDENTIALITY. This Agreement and the Evaluation Board shall all be considered the confidential and proprietary information of ADI. Customer may not disclose or transfer any portion of the Evaluation Board to any other party for any reason. Upon discontinuation of use of the Evaluation Board or termination of this Agreement, Customer agrees to promptly return the Evaluation Board to ADI. ADDITIONAL RESTRICTIONS. Customer may not disassemble, decompile or reverse engineer chips on the Evaluation Board. Customer shall inform ADI of any occurred damages or any modifications or alterations it makes to the Evaluation Board, including but not limited to soldering or any other activity that affects the material content of the Evaluation Board. Modifications to the Evaluation Board must comply with applicable law, including but not limited to the RoHS Directive. TERMINATION. ADI may terminate this Agreement at any time upon giving written notice to Customer. Customer agrees to return to ADI the Evaluation Board at that time. LIMITATION OF LIABILITY. THE EVALUATION BOARD PROVIDED HEREUNDER IS PROVIDED "AS IS" AND ADI MAKES NO WARRANTIES OR REPRESENTATIONS OF ANY KIND WITH RESPECT TO IT. ADI SPECIFICALLY DISCLAIMS ANY REPRESENTATIONS, ENDORSEMENTS, GUARANTEES, OR WARRANTIES, EXPRESS OR IMPLIED, RELATED TO THE EVALUATION BOARD INCLUDING, BUT NOT LIMITED TO, THE IMPLIED WARRANTY OF MERCHANTABILITY, TITLE, FITNESS FOR A PARTICULAR PURPOSE OR NONINFRINGEMENT OF INTELLECTUAL PROPERTY RIGHTS. IN NO EVENT WILL ADI AND ITS LICENSORS BE LIABLE FOR ANY INCIDENTAL, SPECIAL, INDIRECT, OR CONSEQUENTIAL DAMAGES RESULTING FROM CUSTOMER'S POSSESSION OR USE OF THE EVALUATION BOARD, INCLUDING BUT NOT LIMITED TO LOST PROFITS, DELAY COSTS, L'ABOR COSTS OR LOSS OF GOODWILL. ADI'S TOTAL LIABILITY FROM ANY AND ALL CAUSES SHALL BE LIMITED TO THE AMOUNT OF ONE HUNDRED US DOLLARS (\$100.00). EXPORT. Customer agrees that it will not directly or indirectly export the Evaluation Board to another country, and that it will comply with all applicable United States federal laws and regulations relating to exports. GOVERNING LAW. This Agreement shall be governed by and construed in accordance with the substantive laws of the Commonwealth of Massachusetts (excluding conflict of law rules). Any legal action regarding this Agreement will be heard in the state or federal courts having jurisdiction in Suffolk County, Massachusetts, and Customer hereby submits to the personal jurisdiction and venue of such courts. The United Nations Convention on Contracts for the International Sale of Goods shall not apply to this Agreement and is expressly disclaimed.

> ANALOG DEVICES