Surface Mount Type

Series: **EN**

■ Features

- Re-flow soldering method available (250 °C)
- Miniaturized : Longer life and environmentally friendly
- RoHS directive compliant

■ Recommended Applications

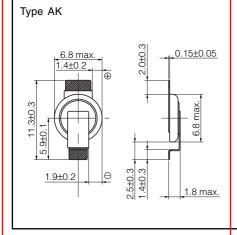
 Memory cards(power supply to hold memory), mobile phones, PDAs, digital cameras.

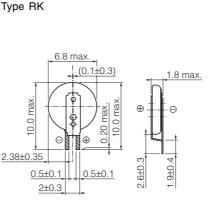


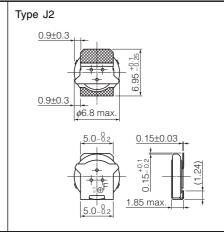
■ Specifications

Category Temp. Range	−10 °C to +60 °C				
Maximum Operating Voltage	3.3 V.DC				
Nominal Capacitance	0.2 F				
Maximum Operating Current	10 μA max.				
Characteristics at Low Temperature	Capacitance change	±30 % of initial measured value at +20 °C (at -10 °C)			
	Internal resistance	≤10 times of initial measured value at +20 °C (at -10 °C)			
Endurance	After 500 hours application of 3.3 V. DC at +60 °C, the capacitor shall meet the following limits.				
	Capacitance change	±30 % of initial measured value			
	Internal resistance	4 k Ω or less			
Shelf Life	After 500 hours storage at +60°C without load, the capacitor shall meet the following limits.				
	Capacitance change	±30 % of initial measured value			
	Internal resistance	1 k ohm or less			

■ Dimensions in mm(not to scale)







■ Standard Products

Maximum Operating Voltage	Capacitance	Capacitance tolerance	Internal resistance (Initial specified value)	Mass	Part number	Min. Packaging Q'ty
(V.DČ)	(F)	(F)	(Ω) at 1kHz	(g)		Reel (pcs)
3.3	0.2	0.16 to 0.36	≤ 200	0.2	EECEN0F204()	2000

The re-flow condition / taping dimensions are explained on EE210, EE211 of our Catalog. Please use it as a reference guide.

(): Please use AK, RK or J2 to indicate terminal type.

Note: 1. When the capacitor is being used in a high temperature and high humidity environment for a long period, brown deposited materials might be found around the sealing area. However, the materials are insulators and will not affect any electrical characteristics of the capacitor.

2. Do not use reflow soldering when cell voltage is above 0.3 $\rm V.$

(Unit: mm)